

**aiwa**  
Japan est1951

CRU-19



- USER MANUAL **EN**
- MANUAL DE USUARIO **ES**
- MODE D'EMPLOI **FR**
- BEDIENUNG-SANLEITUNG **DE**
- MANUALE DELL'UTENTE **IT**
- +16**

**ALARM CLOCK RADIO**  
WITH USB CHARGING PORTS

**aiwa**  
Japan est1951

Follow us! aiwaEU  
www.eu-aiwa.com

AIWA CO., LTD.  
Kita-Ku  
TOKYO 115-0045, JAPAN

©AIWA EUROPE S.L. All Right Reserved. Printed in P.R.C. ED05B0210V1

**01. WHAT'S IN THE BOX?**



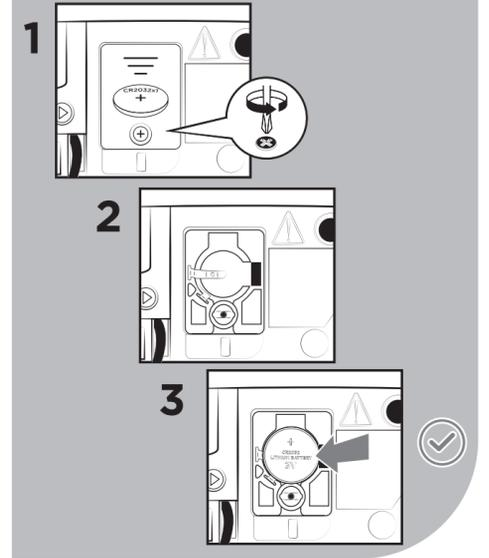
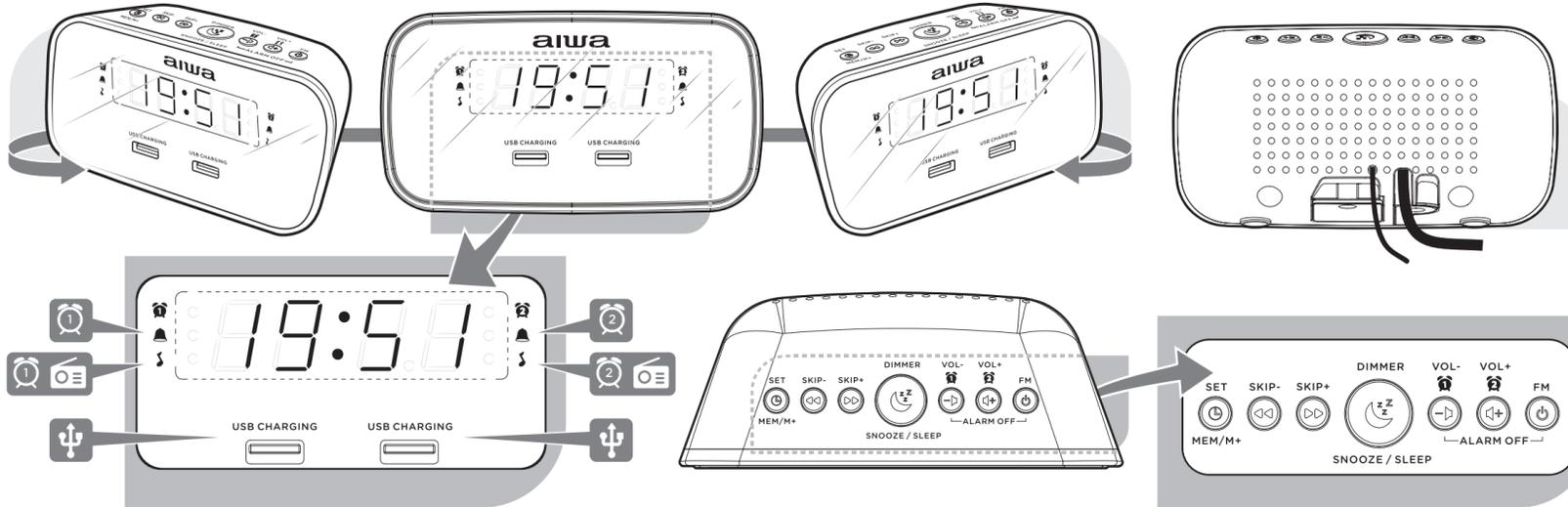
**+ aiwa**



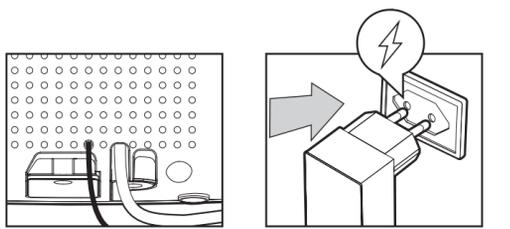
www.eu-aiwa.com

**02. OVERALL VIEW**

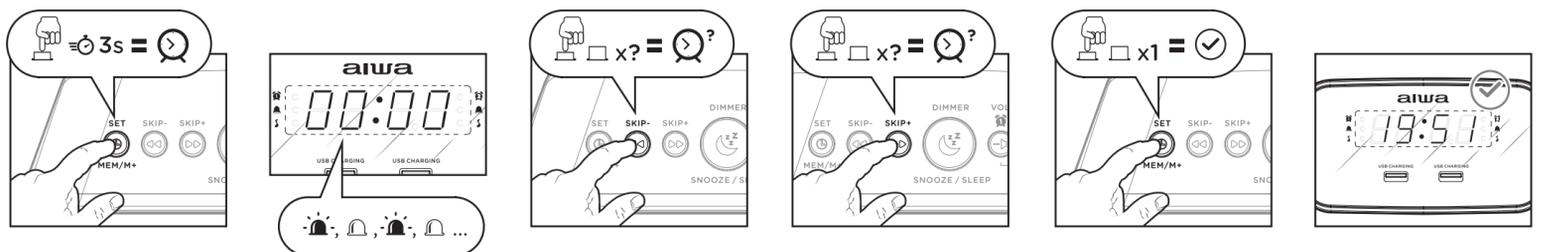
\* THIS CLOCK RADIO HAS A BACKUP SYSTEM THAT ENSURES THE FUNCTIONING OF CLOCK AND TIMER SETTINGS DURING POWER FAILURE. BACKUP SYSTEM REQUIRES ONE LITHIUM BATTERY TYPE CR2032.



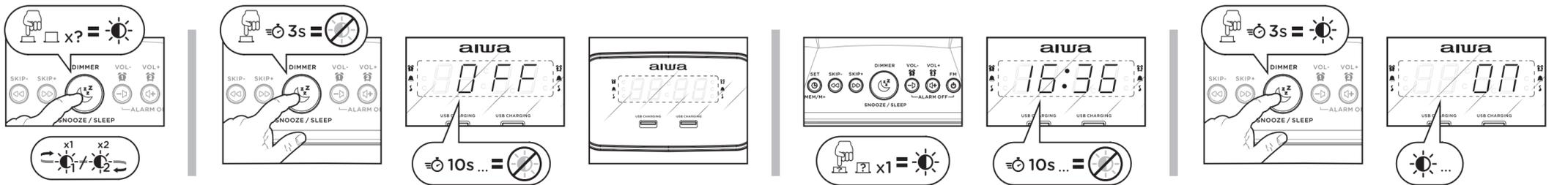
**03. CONNECTION TO THE MAINS**



**04. SETTING THE TIME \* (ON FIRST START-UP, THE CLOCK RADIO WILL AUTOMATICALLY ENTER THE TIME SETTING MODE) | CONFIRM YOUR SELECTION BY PRESSING SET.**




**05. DIMMER ADJUSTMENT \* SELECT DISPLAY BRIGHTNESS LEVEL | TURN OFF THE DISPLAY | BRIEFLY REVEALING THE TIME WHILE THE DISPLAY IS IN OFF MODE | TURN ON THE DISPLAY**



**CRU-19**

- P.LL FM RADIO
- DUAL ALARM
- SNOOZE FUNCTION
- SLEEP TIMER
- PRESET STATION
- LED WHITE DISPLAY
- DIMMER
- 2xUSB PORTS
- EASY TO USE

**06. BASIC FM RADIO MODE CONTROLS \* TURN THE RADIO ON | MANUAL TUNING | AUTO TUNNING | TURN THE RADIO OFF**



**07. VOLUME (RADIO FM)**

